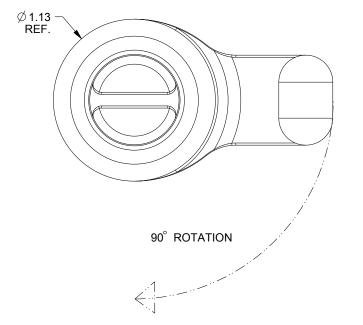
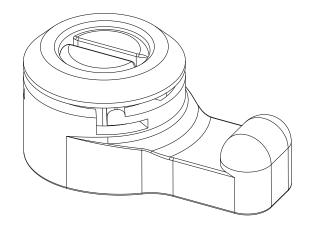
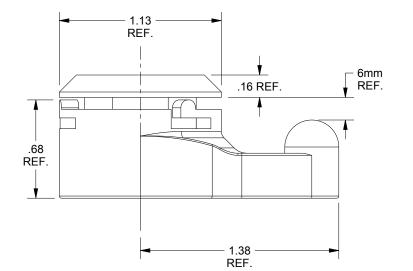
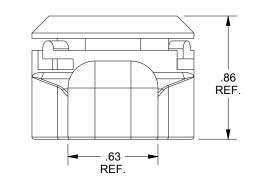
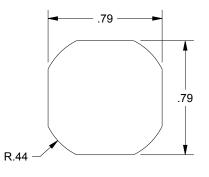
## SAGINAW CONTROL & ENGINEERING SCE-DLSBPA











CUTOUT DETAIL

TO MAINTAIN TYPE 1

DESCRIPTION: QUARTER TURN, NEMA 1, TWIST LATCH PA 6 30% GLASS FILLED, BLACK TEXTURED